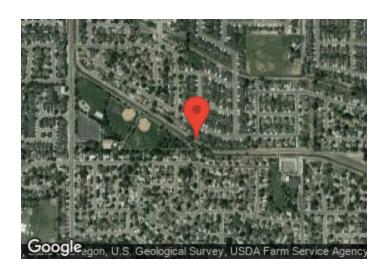


Meridian - Tully Park Period Analyzed: Friday, September 01, 2017 to Friday, March 01, 2019

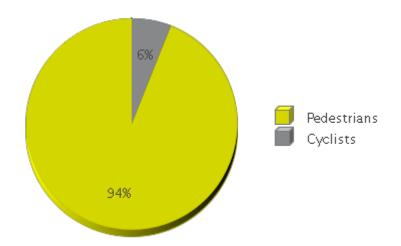




4		
	答表	

	Total Traffic for the Analyzed	Daily Average	Busiest Day of the Week	Busiest Month of the Year	Distribution	
	Period	11,01480			IN	OUT
Pedestrians	383,243	718	Saturday	July 18: 97,047	90	10
Cyclists	24,680	46	Saturday	June 18: 3,644	60	40

IN: In = West OUT: Out = East



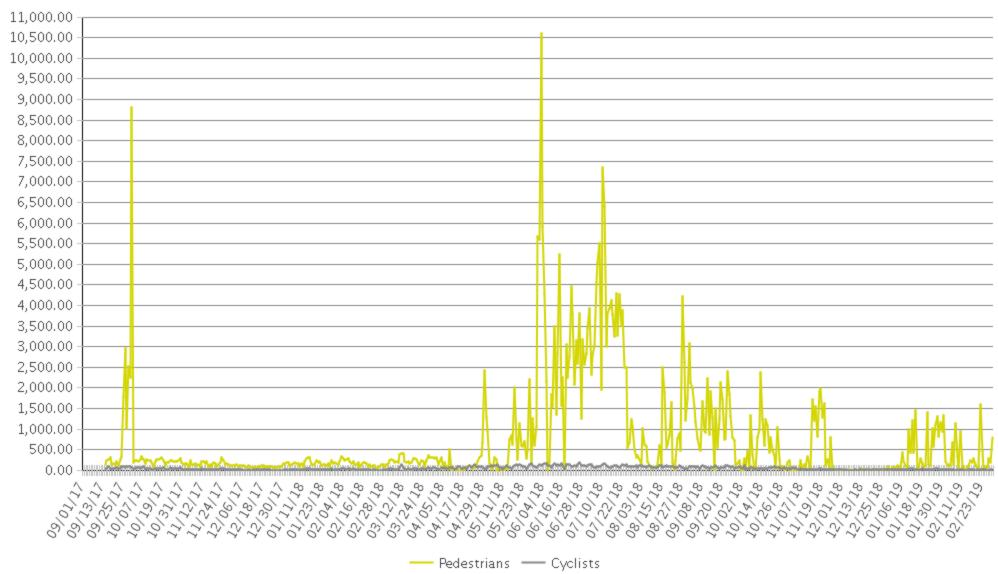
05/13/2019 1 / 4



Meridian - Tully Park

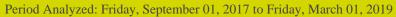


Period Analyzed: Friday, September 01, 2017 to Friday, March 01, 2019

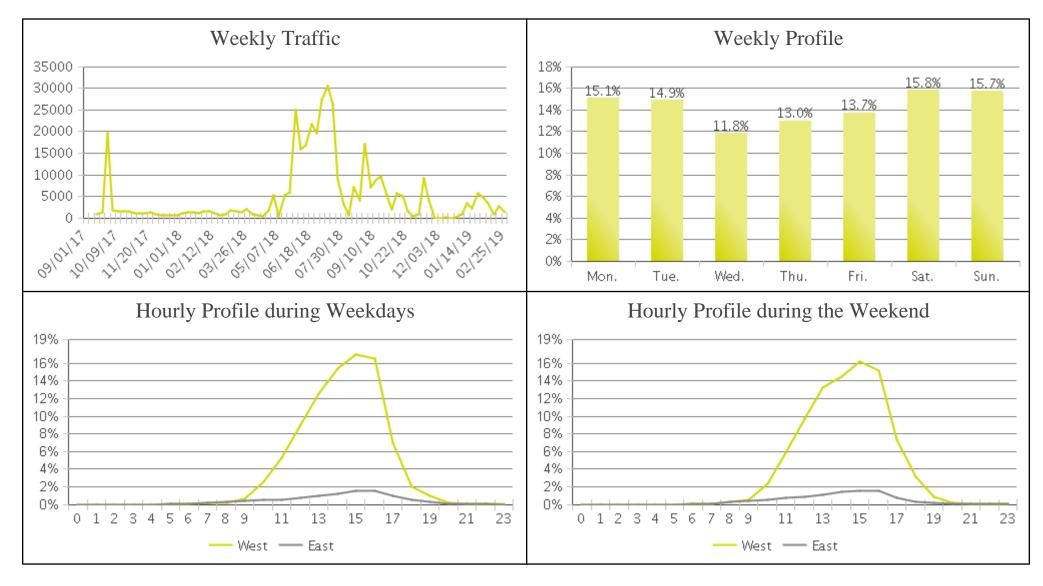




Meridian - Tully Park (Pedestrians)









Meridian - Tully Park (Cyclists)

